Texas General Land Office CDBG-MIT Method of Distribution (MOD) Application from

Gonzales County

PUBLIC NOTICE

Gonzales County

COMMUNITY DEVELOPMENT BLOCK GRANT PROGRAM

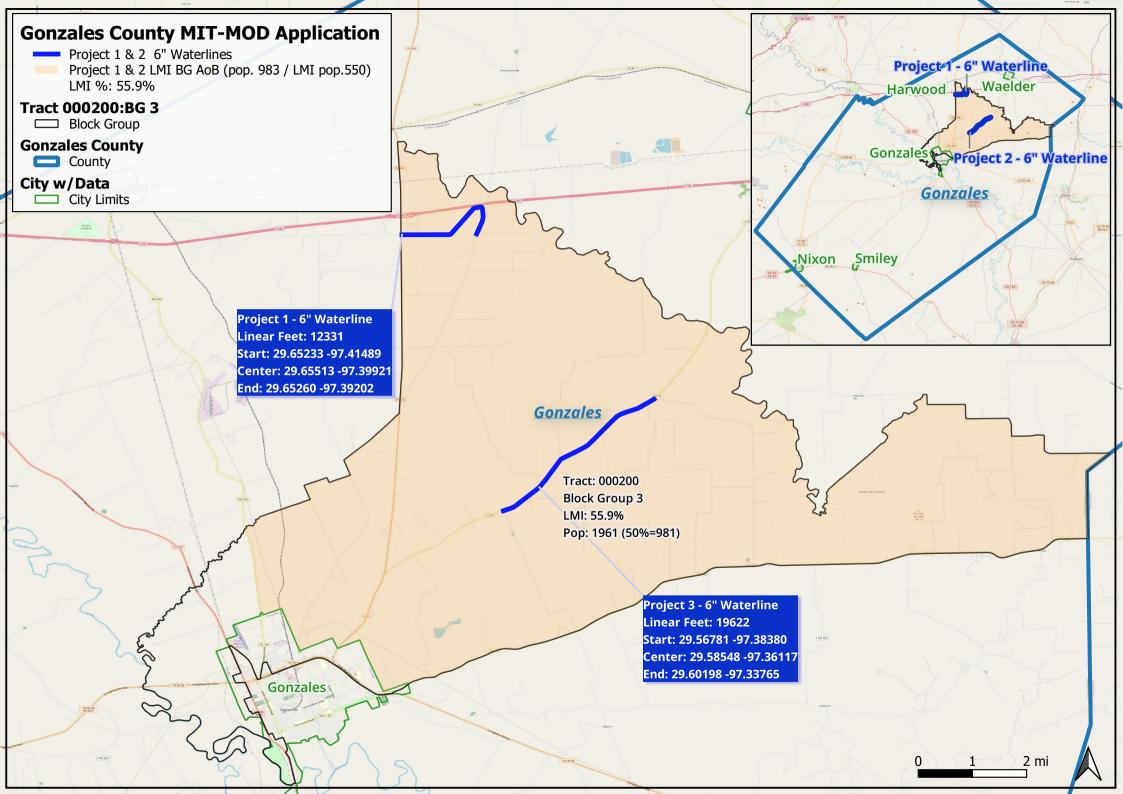
TEXAS GENERAL LAND OFFICE

2022 METHOD OF DISTRIBUTION (MOD) APPLICATION

December 21, 2023

Gonzales County is giving notice of the County's intent to submit a Community Development Block Grant Program Application(s) aimed at supporting community mitigation efforts. These initiatives involve the installation of water lines along TX-97, County Road 283, and County Road 240.

The total project allocation is \$2,459,200. This application is available for review on the County's website (www.co.gonzales.tx.us). Citizens are welcome to review this application for a 14-day public comment period and provide all public comments to Judge Patrick C. Davis via email at countyjudge089@co.gonzales.tx.us, or the County offices located at Gonzales County Courthouse, 414 St. Joseph Street, Suite 200, Gonzales, Texas 78629, during regular business hours.





CDBG-MIT: Budget Justification of Retail Costs (Former Table 2)

Cost Verification Controls must be in place to assure that construction costs are reasonable and consistent with market costs at the time and place of construction.

				-		7. I Co 100		TO STATE OF THE ST	
Applicant/Subrecipient:	Gonzales Count	У							
Site/Activity Title:	Gonzales County Waterline Improvements								
Eligible Activity:	Waterline Upgrades								
Materials/Facilities/Services	\$/Unit	Unit	Quantity	(Construction	n Acquisition		Total	
PROJECT 1									
Mobilization (10%)	\$ 57,275.00		1	\$	57,275.00	\$	-	\$	57,275.00
6" PVC Waterline, CIP	\$ 35.00	LF	12400	\$	434,000.00	\$	-	\$	434,000.00
4" PVC Waterline, CIP	\$ 30.00	LF	100	\$	3,000.00	\$	-	\$	3,000.00
Boring for road	\$ 550.00	LF	70	\$	38,500.00	\$	-	\$	38,500.00
Boring under creek	\$ 250.00	LF	140	\$	35,000.00	\$		\$	35,000.00
Ductile Iron Fittings	\$ 9,000.00	LS	1	\$	9,000.00	\$	-	\$	9,000.00
6" Gate Valve and Box	\$ 3,500.00	LS	6	\$	21,000.00	\$	e e e	\$	21,000.00
Services (Tie-in to existing)	\$ 2,000.00	EA	22	\$	44,000.00	\$	_	\$	44,000.00
Chlorination and Disinfection	\$ 2,000.00	LS	1	\$	2,000.00	\$	-	\$	2,000.00
Hydrostatic Pressure Testing	\$ 1,500.00	LS	1	\$	1,500.00	\$	-	\$	1,500.00
Connect to Existing 6" Water Line	\$ 4,000.00	EA	1		4,000.00	\$		\$	4,000.00
Connect to Existing 4" Water Line	\$ 3,500.00	EA	1	\$	3,500.00	\$	-	\$	3,500.00
2" Air Release Valve	\$ 8,000.00	EA	3	\$	24,000.00	\$	_	\$	24,000.00
Existing Driveway Repair	\$ 2,000.00	EA	7	\$	14,000.00	\$	-	\$	14,000.00
Easement/Land Acquisition						\$	100,000.00	\$	100,000.00
PROJECT 2									
Mobilization (10%)	\$ 82,115.00		1	\$	82,115.00	\$	-	\$	82,115.00
6" PVC Waterline, CIP	\$ 35.00	LF	19400	\$	679,000.00	\$	-	\$	679,000.00
Boring for Road	\$ 550.00	LF	125	\$	68,750.00	\$	-	\$	68,750.00
Boring under Creek	\$ 250.00	LF	70	\$	17,500.00	\$		\$	17,500.00
Ductile Iron Fittings	\$ 11,970.00	LS	1	\$	11,970.00	\$	-	\$	11,970.00
6" Gate Valve and Box	\$ 3,500.00	EA	10	\$	35,000.00	\$		\$	35,000.00
Services (Tie-in to existing)	\$ 2,000.00	EA	22	\$	44,000.00	\$	-	\$	44,000.00
Chlorination and Disinfection	\$ 2,000.00		1	\$	2,000.00	\$	-	\$	2,000.00
Hydrostatic Pressure Testing	\$ 1,500.00	LS	1	\$	1,500.00	\$	-	\$	1,500.00
Conect to Existing 1.5" Water Line	\$ 2,250.00	EA	3	\$	6,750.00	\$	-	\$	6,750.00
Connect to Existing 2" Water Line	\$ 2,500.00	EA	2	\$	5,000.00	\$,	\$	5,000.00
Connect to Existing 3" Water Line	\$ 3,000.00		1		3,000.00	\$	-	\$	3,000.00
Connect to Existing 6" Water Line	\$ 4,000.00		2	\$	8,000.00	\$	_	\$	8,000.00
2" Air Release Valve	\$ 8,000.00		5	\$	40,000.00	\$	-	\$	40,000.00
Existing Driveway Repair	\$ 2,000.00		11	\$	22,000.00	\$	- I=	\$	22,000.00
Easement/Land Acquistion			2-			\$	150,000.00	\$	150,000.00
TOTAL	\$ 219,310.00			\$	1,717,360.00	Ś	250,000.00	\$	1,967,360.00
TOTAL	7 213,510.00				, ,				

1. Identify and explain the annual projected operation and maintenance costs associated with the proposed activities.

Waterlines require little maintenance. However, they will need to be observed for leaking, air valves inspected, etc. Anticipate 10% of construction cost for yearly maintenance.

2. Identify and explain any special engineering activities.

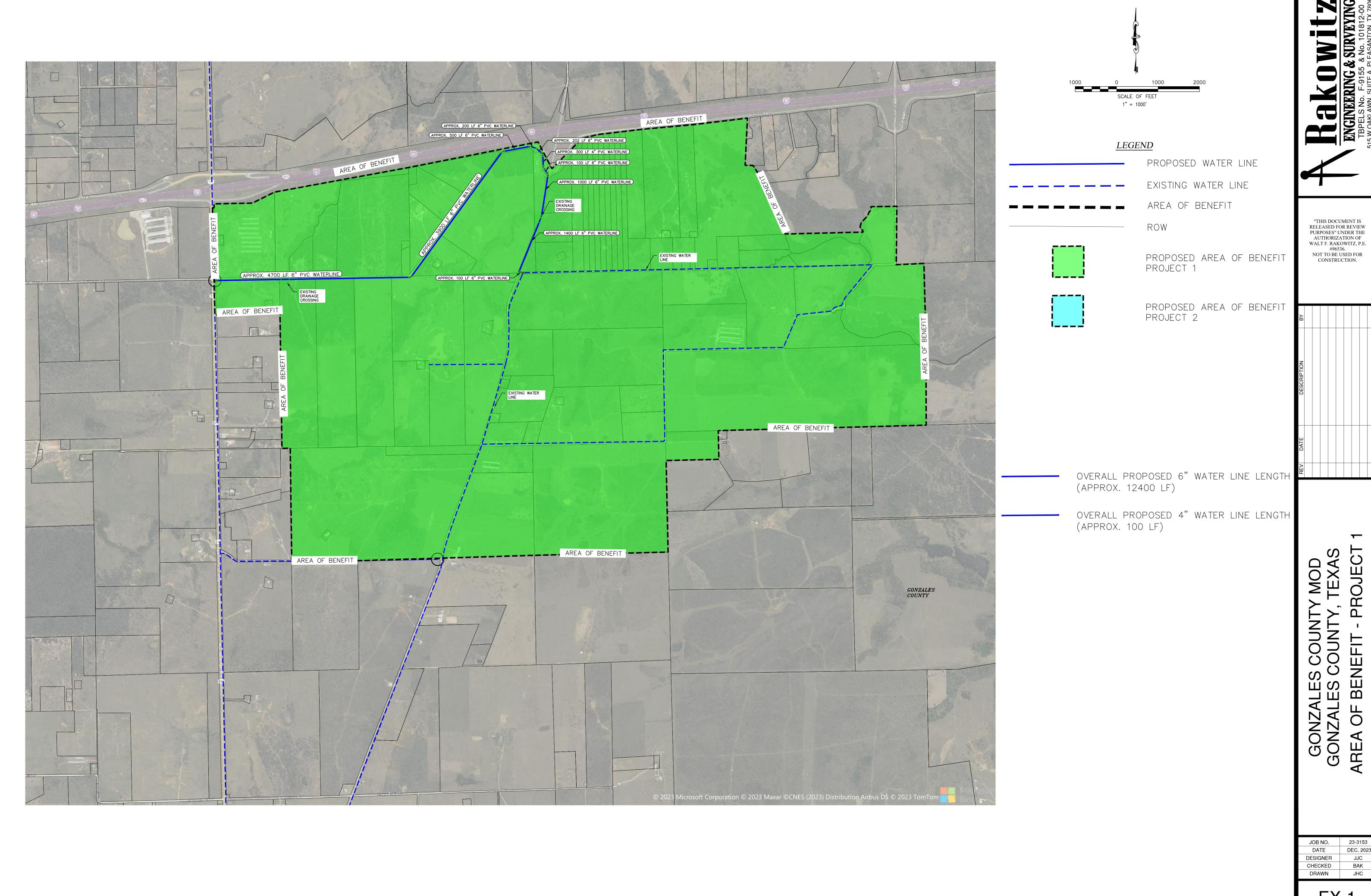
N/A

Rakowtiz Engineernig and Surveying

Date: 12/21/2023 Phone Number: (830) 281-4060

Signature of Registered Engineer/Architect Responsible

For Budget Justification:

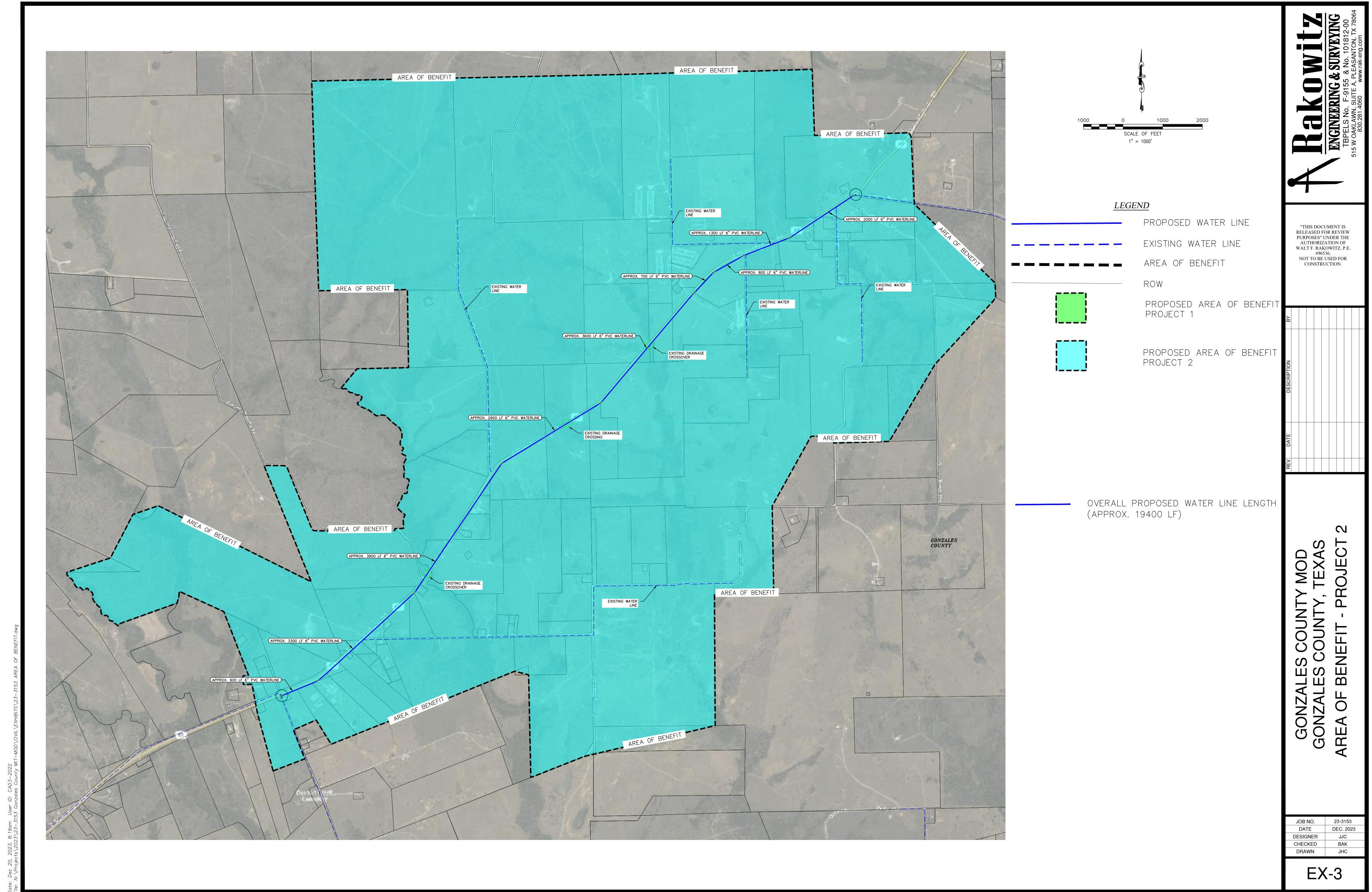


DEC. 2023 JJC

BENEFIT

AREA

EX-1



INSTRUCTIONS AND DATA SOURCE

Data Source: Most Recent ACS 5-year Est. - Table DP05

City Applicants: Enter city-wide data as reflected on Table DP05

County Applicants: Enter census tract data as reflected on Table DP05

APPLICANT: G	APPLICANT: Gonzales County						
Sex and Age	ENTER DP	05 DATA HERE					
Male:	10,049						
Female:	9671						
One Race							
White:	12853						
Black or African American:	1341						
American Indian and Alaska Native:	19						
Asian:	130						
Native Hawaiian and Other Pacific Islander:	44						
Some Other Race:	3156						
Two or more races:	2177						
-White and Black or African American:	25						
-White and American Indian and Alaska Native:	38						
-White and Asian:	5						
-Black or African American and American Indian and Alaska Native:	0						
Hispanic or Latino and Race							
Hispanic or Latino (of any race):	10214						
Not Hispanic or Latino:	9506						
-White alone:	7971						
-Black or African American alone: 1296							
-American Indian and Alaska Native alone:	0						
-Asian alone:	90						
-Native Hawaiian and Other Pacific Islander alone:	44						
-Some other race alone:	14						
-Two or more races:	91						
Enter Number of Project Beneficiaries:		983					
Gender of Project Beneficiaries							
Male	501						
Female	482						
Race and Ethnicity of Project Beneficiaries	Hispanic	Non-Hispanic					
White	243	398					
Black/African American	2	65					
American Indian/Alaska Native	1 0						
Asian	2	4					
Native Hawaiian/Other Pacific Islander	0	2					
Some Other Race	157	1					
White and Black/African American	1	0					
White and American Indian/Alaska Native	2	0					
White and Asian	0	0					
Black/African American and American Indian/Alaska Native	0	0					
Other multi racial	101	4					
Total:	983						